## **ASSAB TOOL STEEL FOR**

# COLD WORK TOOLING



Selecting a tool steel supplier is a key decision for all parties, including the toolmaker, the tool user and the end user of the produced parts. ASSAB's customers get reliable tools and components. Our products are always state-of-the-art. Consequently, we have built a reputation as the most innovative supplier in the world.

Our steel mill in Sweden, Uddeholm, produces highquality Swedish tool steel and together with ASSAB, we secure our position as a world-leading supplier of tool steel.

Wherever you are in the manufacturing chain, trust ASSAB to be your number one partner and tool steel provider for optimal tooling and production economy.

#### INTRODUCTION

Rows of presses continuously producing the same components were a common sight in earlier times. Unplanned production halts due to tooling problems were not so detrimental to the overall production outcome, as other presses with identical tooling continue to produce the same components without interruption. Dedicated in-house tool rooms could quickly make repairs or new tools from stock materials.

On the whole, work materials were simpler and the operating speed of presses were slower. Thus, major tool failures did not occur so often.

#### **CONTENTS**

INTRODUCTION	2
TOOL STEEL FUNDAMENTALS	3
TOOL STEEL SELECTION	10
TOOL MAKING	13
SURFACE TREATMENT	17
PRODUCT PROGRAMME	18
ASSAB TOOL STEEL GRADES FOR COLD WORK	20
- EXECUTIONS AND PRODUCTS	22
- CHEMICAL COMPOSITION	22

A-pillar

Caldie ASSAB 88 Vanadis 4 Extra Si Vanadis 8 SuperC Vancron SuperCle

Door beams

Caldie ASSAB 88 Vanadis 4 Extra SuperClean Vanadis 8 SuperClean Vancron SuperClean

Crash box



Caldie ASSAB 88 Vanadis 4 Extra SuperClear Vanadis 8 SuperClean Vancron SuperClean



ASSAB is a trademark of voestalpine High Performance Metals Pacific Pte Ltd. The information contained herein is based on our present state of knowledge and is intended to provide general notes on our products and their uses. It should not therefore be construed as a warranty of specific properties of the products described or a warranty for fitness for a particular purpose. Each user of ASSAB products is responsible for making its own determination as to the suitability of ASSAB products and services.

Edition 20210505

Production technology has, however, advanced very considerably. Equipment and plant are being scrutinised these days because greater accuracy and higher productivity are a must. Much greater emphasis has been placed on profit and reducing production costs. High-speed presses producing components just-in-time from more difficult work materials on tools manufactured off-site is becoming more common.

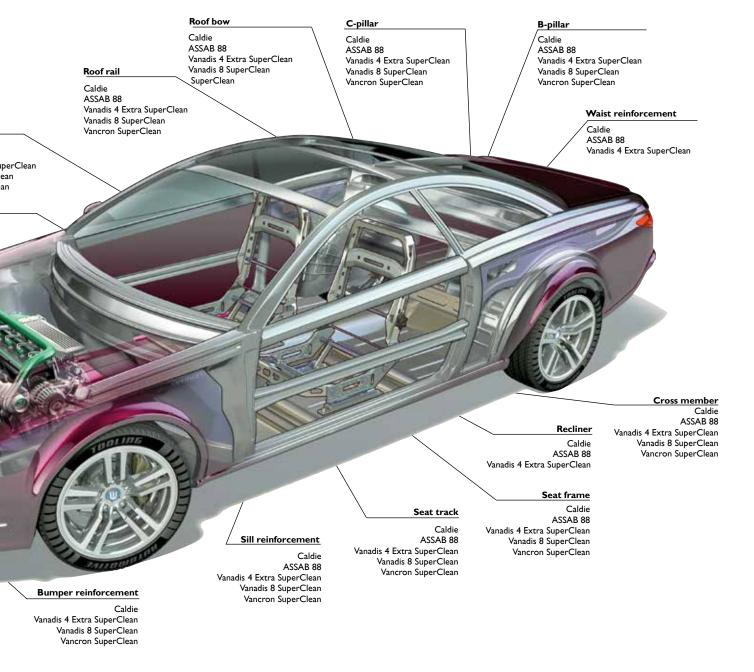
Tool design, the method of tool manufacture, the tooling material and the work material are all part and parcel of trying to optimise productivity and to reduce costs.

Tools are the final link in the hardware chain. To obtain optimum productivity, tool steel that meets today's demands and a knowledge of tool steel selection are necessary.

#### TOOL STEEL **FUNDAMENTALS**

We at ASSAB can help the tool user in a number of very important ways. Our worldwide marketing organisation is able to provide a well balanced programme of high quality tool steel. This programme not only includes a number of standard grades but also grades specifically designed to meet the high requirements now placed on much cold work tooling.

We can help the tool user to choose the right tool steel for the application. We do this by selecting the tool steel grade after identifying the reasons for the tool failure. A selection made in this way will result in lower tooling costs, lower maintenance costs and a less downtime.



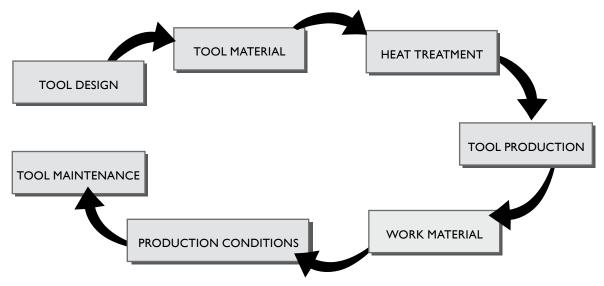


Figure 1. Factors influencing tool life in cold work application.

#### **DEMANDS ON COLD WORK TOOLING**

Choosing the right tool steel for the application becomes more and more important as the demands on the tools increase. What are these demands?

- The tool must have sufficient wear resistance.
- The tool must perform reliably and not fail due to premature chipping, cracking or plastic deformation.

An optimal tooling economy—the lowest possible tooling costs (including maintenance) per part produced—can only be achieved if the correct tool steel for the application in question is used.

#### **TOOL PERFORMANCE**

The performance of a cold work tool depends on many factors. These are shown in Figure 1.

The performance of a tool is often monitored by examining the quality of the parts it produces. In most applications, there are special requirements on surface finish and dimensional tolerances etc. for the parts being produced. A worn down or damaged tool usually results in rejection of the parts and the tool must be reconditioned or replaced.

The work material itself has a fundamental influence on the failure mechanisms. The most frequent failure mechanisms in cold work tooling are shown in Figure 3.

## RELATIONSHIP BETWEEN FAILURE MECHANISMS AND TOOL STEEL PROPERTIES

In recent years a lot of work has been carried out in this field, especially for the cold work tool steel. A better understanding of the important relationship between failure mechanisms and the tool steel properties has been attained and our knowledge of this is reviewed as follows.

#### **ABRASIVE WEAR**

This type of wear dominates when the work material is hard and/or contains hard particles such as oxides or carbides.

These hard particles scour the tool surface as shown schematically in Figure 2. An example of a punch worn by abrasive wear is shown in Photo 1.

Abrasive wear is dominant with such work materials as hardened steel, ceramics and wood.

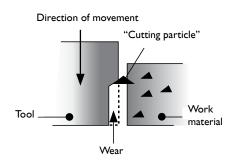


Figure 2 Schematic representation of abrasive wear.

Wear Chipping Plastic deformation t sammo

Figure 3. The most frequent failure mechanisms in cold work tooling.

The tool steel properties that are important for good resistance to abrasive wear are:

- High hardness
- High volume of carbides
- High hardness of the carbides
- Large carbide size

#### **ADHESIVE WEAR AND GALLING**

Adhesive wear or galling is a material transfer from one metallic surface to another when they slide over each other, and it is caused by the process of microwelding (solid phase welding).

The metallic surfaces are never absolutely smooth they consist of microscopic asperities. Bonding can occur between the two surfaces at these asperities, and this may be stronger than the basic strength of the weaker of the two materials in contact. If there is a relative motion between these two surfaces. the weaker of the two materials in contact will fail and material from it will be transferred to the other contacting surface.

The situation for a tool and production materials is shown in Figure 4. If the microweld fractures on the tool side, small fragments of the tool steel will be torn out of the tool surface and this leads to adhesive wear. If the microwelds break on the production material side, the fragments of production material will gall onto the tool surface.

Adhesive wear may also be the origin of chipping. A fatigue mechanism gradually takes over from the adhesive wear dominant in the early stages.

Microcracks start to nucleate and these will start to deepen and spread. The cracks can then initiate a large scale spalling (chipping) or even lead to a catastrophic failure. An example of a punch worn by adhesive wear is shown in Photo 2. Fatigue cracks can be clearly seen.

Adhesive wear and galling are normally associated with soft, adhesive metallic work materials such as aluminium, copper, stainless steel and low carbon steel. However, galling is also a problem encountered during the manufacture of components from high strength production materials such as the advanced high strength steel.

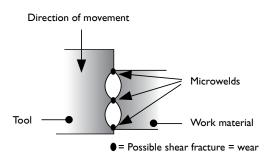


Figure 4. Schematic representation of adhesive wear.



Photo 1. SEM photograph of a D2 punch worn by abrasive wear (work material 1% C-steel at 46 HRC).




Photo 2. SEM photograph of a D2 punch worn by adhesive wear (work material austenitic stainless steel).

However, galling is also a problem encountered during the manufacture of components from high strength production materials such as the advanced high strength steel.

Adhesive wear and galling can be decreased by making the microwelding and/or tearing off mechanisms more difficult. The tool steel properties that are critical for good resistance to adhesive wear and galling are:

- High tool hardness
- A low coefficient of friction (suitable surface topography and the use of a suitable lubricant)
- High tool steel ductility
- Use of a surface treatment or coating

The newly developed nitrogen alloyed high performance PM steel Vancron SuperClean has an excellent resistance to galling and adhesive wear. This can often be used in the uncoated condition and frequently performs better than coated tooling.

#### **MIXED WEAR**

Sometimes, during adhesive wear, torn off fragments of tool steel stick to the production material and cause abrasive wear on the tool surface. The result is a wear type consisting of a combination of adhesive and abrasive wear and this is referred to as mixed wear. It should be noted that mixed wear can only occur if adhesive wear occurs first.

#### **CHIPPING**

Chipping often occurs after the tool has been in service for a relatively short time. This failure mechanism is one of low-cycle fatigue. Microcracks are initiated in the active surface of the tool, propagate and finally result in pieces chipping out along edges or at corners.

To obtain good resistance to chipping, it is important to make microcrack initiation and propagation more difficult. One tool steel property that gives a good resistance to chipping is high ductility.

#### **PLASTIC DEFORMATION**

Plastic deformation occurs when the yield strength of the tool steel is exceeded. Plastic deformation causes damage to or shape changes on the working surfaces of the tool. The tool steel property that is important for a good resistance to plastic deformation is high hardness.

Note: Sufficient resistance to chipping and cracking must be taken into account when selecting the working hardness level.

#### **CRACKING**

Cracking is a failure mechanism which tends to occur spontaneously and usually means that the tool has to be replaced. Unstable crack propagation is the mechanism causing this type of failure.

The formation of cracks is very much enhanced by the presence of stress concentrators, e.g. grinding marks and machining marks or design features such as sharp corners or radii. EDM layers on the tool surface are also a frequent cause.

The tool steel properties that give a good resistance to cracking are:

- Low hardness
- High microstructural toughness

Note: Low hardness will have a detrimental effect on the resistance to the other failure mechanisms. Thus working with a low hardness is not normally a good solution. It is better to use a steel with a good microstructural toughness.

#### **CRITICAL TOOL STEEL PROPERTIES**

The resistance a tool steel offers to the various tool failure mechanisms depends on its chemical composition, method of production and the quality of the process used.

Table 5 shows the chemical compositions of the tool steel in ASSAB's standard cold work programme. It includes premium quality standard international grades as well as specially developed shock resistant grades and high performance powder metallurgical (PM) SuperClean grades. This well balanced basic programme is sufficient to cover most cold work applications and production run volumes.

The resistance of these steel to the various tool failure mechanisms is shown on a relative scale in Table 1.

**CONVENTIONALLY PRODUCED TOOL STEEL** 

From Table 1 it can be seen that there is an increasing abrasive wear resistance of the standard international grades in the order O1-A2-D2-D6.

For a long time tool wear was considered to be of an abrasive nature. For this reason most of the older, well established high alloyed cold work grades such as D2 and D6 have a pronounced abrasive profile. Such steel perform a good job in cases where abrasive wear dominates but it is well known that they do not perform well in applications where adhesive wear, chipping or cracking dominate.

The majority of work materials used in cold work operations subject the tooling to adhesive wear, mixed wear and/or chipping and cracking. For this reason steel like A2 were introduced.

#### THE ASSAB STANDARD STEEL FOR THE **INACTIVE ELEMENTS OF COLD WORK** TOOLS

ASSAB grade	AISI	Chemical composition %					
		С	Si	Mn			
ASSAB 88	-	0.9	0.9	0.5			
ASSAB XW-42	D2	1.55	0.3	0.4			

Table 2.

ASSAB has also introduced a number of conventionally produced shock resistant grades with properties profiles suitable for heavy duty blanking and forming applications. These are Calmax and the two fully Electro-Slag-Remelted grades Unimax and Caldie.

#### **RELATIVE COMPARISON OF THE RESISTANCE TO FAILURE MECHANISMS**

	Hardness/				Resistance to		Fatigue crack	ing resistance
ASSAB Grade	Resistance to plastic deformation	Machinability	Grindability	Dimension stability	Abrasive wear	Adhesive wear/Galling	Ductility/ resistance to chipping	Toughness/ gross cracking
ASSAB DF-3								
Calmax								
Caldie (ESR)								
ASSAB 88								
ASSAB XW-42								
ASSAB XW-10								
Vanadis 4 Extra*								
Vanadis 8*								
Vancron*								
ASSAB PM 23*								
ASSAB PM 30*								
ASSAB PM 60*								
ASSAB M2								

Table 1. The longer the bar, the better the resistance.

<sup>\*</sup> ASSAB SuperClean PM tool steel.

## INNOVATION IN TOOL STEEL — THE PM STEEL

The need for high performance tool steel has grown dramatically because of constant competitive demands from the markets to achieve the lowest tooling costs per part produced. Their success is based on their powder metallurgy (PM) production route.

Traditionally, tool steel are melted the same way as engineering steel but generally they are cast as smaller ingots. The molten metal is cast into moulds and the resulting ingots are forged and rolled into steel bars. The bars are then soft annealed or prehardened.



Tool for powder compacting.

However, due to the events taking place during the solidification of the liquid steel in the ingots, segregation takes place and carbide networks are formed and these are particularly pronounced with high alloyed tool steel. These networks are gradually broken down during hot working as shown schematically in Figure 5.

In the finished bars these networks are broken down to form carbide stringers and these adversely affect the mechanical properties of the tool steel, particularly in the transverse and short transverse directions. Despite a high degree of reduction during forging and rolling, tool steel grades like ASSAB XW-5 and ASSAB XW-42 pay heavy toughness penalties for their carbide-influenced abrasive wear resistance.

To avoid segregations and large carbides with their detrimental effect on fatigue life, a totally different way of producing tool steel ingots has to be used. The powder metallurgy (PM) route is the industrial process used to produce macro-segregation free ingots of high alloy tool steel. The PM route is shown schematically in Figure 6. The melt is atomised and the resulting tiny droplets solidify very rapidly to form a powder. The powder is hot isostatically pressed in a capsule. The ingot so produced is then ready for hot working (forging and rolling) into bar form. The PM steel are fully wrought products.

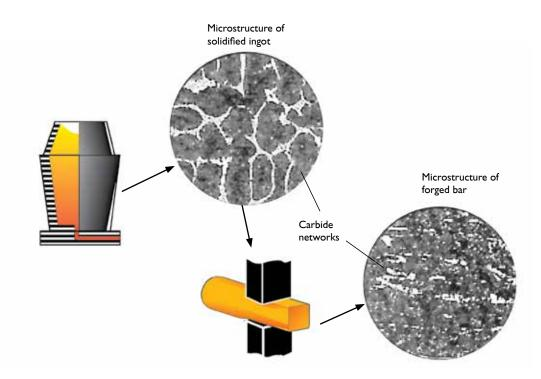



Figure 5. Breakdown of the carbide networks during hot forming.

The PM process eliminates the macro-segregation problem and this means that more highly alloyed steel can be manufactured than would be possible by conventional ingot metallurgy. Photo 3 compares the microstructure of a conventionally produced 12%-Cr steel (ASSAB XW-42) with a PM steel (Vanadis 4 Extra SuperClean). In the PM steel, very small and hard alloy carbides greatly increase the wear resistance and at the same time the fatigue life (which governs chipping and cracking resistance). This is in contrast to the conventionally produced steel where increased chipping and cracking resistance can only be gained by lowering the working hardness which in turn lowers the wear resistance.





Vanadis 4 Extra SuperClean

Photo 3. Comparison of the microstructures of a conventionally produced 12% Cr-steel (ASSAB XW-42) and a PM cold work steel (Vanadis 4 Extra SuperClean).

Thus in the PM steel shown in Table 1, there is enhanced resistance to wear (both abrasive and adhesive) but at the same time improved chipping resistance.

In the past the PM steel have been designed mainly to cope with the failure mechanisms of wear and chipping in high performance tooling. The latest innovation in PM technology for producing high performance tool steel is alloying with nitrogen to obtain an excellent galling resistance without having to resort to surface treatments or coatings. The result of this is the high performance PM grade Vancron SuperClean.

All of ASSAB high performance PM grades are produced with the latest PM technique available and of SuperClean quality level.



Sintering of powder compacted parts.



Figure 6. Schematic representation of the powder metallurgy (PM) route for producing tool steel.

#### TOOL STEEL SELECTION

The selection of a tool steel for a given application will depend on which failure mechanisms dominate.

The choice of a tool steel for a specific application requires more than just a knowledge of the steel properties. The number of parts to be produced, the type of work material, the thickness of the work material and the hardness of the work material must also be taken into consideration.

The basic idea is to select a tool steel with such properties that all the failure mechanisms except wear are eliminated. The wear can then be optimised to match the number of components required.

The following step by step penetration of some simple cases indicates how a tool steel selection should be made.

#### **IDENTIFY THE TYPE OF WEAR**

The following production material properties must be considered in order to establish the dominating wear type (abrasive, adhesive or mixed) to be expected:

- Type of work material
- Hardness of work material
- Presence of hard particles in the work material

This is the most fundamental step because it will determine which wear resistance profile the tool steel should have.

## OCCURRENCE OF CHIPPING OR PLASTIC DEFORMATION

The following will indicate the extent of the risk for chipping and/or plastic deformation, i.e. whether high chipping resistance (ductility) and/or high hardness are needed:

- Type of application
- Thickness and hardness of the production material
- Geometrical complexity of parts to be produced

The tool user will normally have sufficient experience here.

#### **RISK OF CRACKING**

The following will give an indication of the risk for cracking, i.e. whether a tough tool steel and/or moderate hardness levels have to be used:

- Type of application
- Geometry of part to be produced
- Tool design and tool size
- Thickness and hardness of the production material

#### NUMBER OF PARTS TO BE PRODUCED

Very long runs often require more than one tool and demand the use of a high performance tool steel to obtain optimum tooling economy. On the other hand, short runs can be made with a lower alloy grade tool steel.



#### **SELECTION OF THE TOOL STEEL**

The tool steel with the most suitable profile to overcome the dominant failure mechanisms can be selected using the information given in Table 1.

The procedure for tool steel selection:

- Blanking of a thin (0.5 mm) hardened strip steel (45 HRC)
- Abrasive wear will be the dominating wear mechanism.
- The risk of chipping or cracking is minimal for geometrically simple parts but rises as the geometry becomes more complicated.
- The risk for plastic deformation is minimal as the production material is thin.

For a short run of parts with a simple geometry, the tool steel ASSAB DF-3 would be sufficient for a moderate size tool. For a larger tool a more highly alloyed steel is necessary for reasons of hardenability. Calmax would be a good choice.

For a longer run where much more abrasive wear resistance is required, ASSAB XW-42 would be a good choice for parts with a relatively simple geometry. However, for parts with a more complicated geometry, the risk of chipping is higher and Vanadis 4 Extra SuperClean or ASSAB PM 23 SuperClean would be a good choice.

For very long runs an extremely high abrasive wear resistance is needed. Here the choice would be Vanadis 8 SuperClean (for parts with simple or complex geometries).

- Blanking of a thick (5 mm) and soft (150 HV) austenitic stainless steel
- Adhesive wear is the dominating wear mechanism.
- The risk for chipping or cracking is significant.
- There is a moderate risk for plastic deformation but this can be overcome by using a sufficient working hardness.

For short runs of parts with simple or complicated geometries, Calmax would be a good choice.

For longer or very long runs of parts with simple or complex geometries, Vanadis 4 Extra SuperClean would be the obvious choice.

#### SELECTION OF TOOL STEEL BASED ON **PRODUCTION VOLUMES**

In the past production volumes have been defined empirically as low, medium or high. Low production volumes have been defined as up to 100,000 parts, medium production volumes as between 100,000 and 1 million parts and high production volumes as over 1 million parts. Such a definition takes however not the influence of hardness and thickness into account, which both increase the risk for chipping and cracking. This problem can be overcome by redefining production volumes as follows:


Low production volumes: one tool made of tool steel belonging to the low performance group can produce the required number of parts

Medium production volumes: one tool made of medium performance group of steel can produce the required number of parts

High production volumes: more than one tool of the medium performance group is needed to produce the required number of parts. In this case a tool steel from the high performance group always gives the best tooling economy.

The cold work steel from ASSAB can be divided into three groups related to the batch size aimed for low production volumes, medium production volumes and high production volumes according to Table 3.

Each group contains steel grades with different properties profiles. The selection of a suitable grade for the application in question and the production volume required is determined by the dominating failure mechanisms. Steel selection is very often based on the experiences from an ongoing or similar production. The properties profiles of the different grades are given in Table 1.



Fine blanking. Courtesy of Feintool, Switzerland

A general rule for tool steel selection is that chipping and cracking should be avoided as far as possible even if this means an increase in the tool wear. Wear has a number of advantages over chipping and cracking. It is predictable and it results in the cheapest refurbishing costs.

If a tool is only wearing, maintenance is easier to plan and more costly production stops can be avoided.

If production experience is lacking, the Table 3 below can be used as a guide for selection of the tool steel to be used.

## ASSAB TOOL STEEL SELECTION FOR DIFFERENT PRODUCTION VOLUMES AND WEAR MECHANISMS

Serial length	Adhesive wear		Mixe	d wear	Abrasive wear		
Short	ASSAB DF-3	54–56 HRC	ASSAB DF-3	54–58 HRC	ASSAB DF-3	54-60 HRC	
			Calmax	54-59 HRC	Caldie	56-62 HRC	
			Unimax	54–58 HRC			
Medium	Calmax	54–58 HRC	Caldie	58–62 HRC	ASSAB 88	60-64 HRC	
	Unmax	54–58 HRC	ASSAB XW-10	54-62 HRC	ASSAB XW-42	58-62 HRC	
	Caldie	58-60 HRC	ASSAB 88	58–63 HRC			
	ASSAB 88	56-62 HRC					
Long	Vanadis 4 Extra SuperClean	58–62 HRC	Vanadis 4 Extra SuperClean	58–63 HRC	ASSAB XW-5	58–62 HRC	
	Vancron SuperClean	60-64 HRC	Vanadis 8 SuperClean	60-64 HRC	Vanadis 8 SuperClean	60–65 HRC	

Table 3.





Tool of solid Vancron SuperClean for production of dishwashers.

#### **TOOL MAKING**

If a tool is to give an optimum production with a minimum of maintenance and downtime, it is not only necessary to select the correct tool steel for the application. It is just as essential that the tool making is carried out properly. If this is not done, a number of problems can arise during the manufacture of the tool. But this is not all—the performance of the tool in service can be seriously reduced. This is because the failure mechanisms discussed in the previous sections can occur at an earlier stage if the tool making procedures are not correct.

#### **BASIC TOOL DESIGN**

It goes without saying that the tool must be designed properly to do the job intended. Tools designed for a particular application and production material thickness may not function if they are later used to perform an operation on a much thicker and/or harder production material as they could be severely overloaded.

The following recommendations concerning design features, although very basic, are intended to avoid premature failure either in heat treatment or in use.

- Use adequate overall dimension to ensure basic tool strength and support.
- Avoid sharp corners wherever possible, incorporate a generous fillet radius instead.
- Wherever possible, avoid adjacent heavy and light sections in the tool.
- Avoid potential stress raisers, e.g. machining marks, grinding marks and letter stamping.
- Leave sufficient stock thickness between holes and surface edges.
- Complicated tool shapes are often best built up from sections which are safer in heat treatment and easier to refurbish or replace.

#### **DECARBURISED LAYER**

During production of tool steel bars it is virtually impossible to avoid decarburisation of the surface layer. The degree to which a bar may be decarburised depends on the steel analysis and also on the practice used during heating of the bar. Sometimes there will be no completely decarburised skin but there may be a surface zone containing less carbon than in the bulk of the bar.

It is important to remove the decarburised layer from the surface of the bar before the steel is used to manufacture the tool. If this is not done, the following can happen:

- The tool may crack during heat treatment (quenching) or in service
- The working surfaces of the tool can plastically deform
- The wear resistance of the tool will be reduced

It is also good practice to remove the decarburised layer from black bar used for EDM starter blocks. These have been known to crack during quenching due to the presence of the decarburised layer.

The amount of skin to be removed depends on the dimensions and shape of the bar. Various organisations such as AISI provide standards to work on.

#### **GRINDING**

The use of correct grinding techniques will always have a positive influence on tool making and tool performance. The stress created locally in the tool surface by the combination of high temperatures, friction and pressure during the grinding operation can be kept to a minimum by:

- Using properly dressed, free-cutting grinding wheels
- Restricting the wheel pressure/metal removal rate or depth of cut
- Using plenty of coolant

Tools made from high alloy steel which have been tempered at low temperatures are particularly sensitive during grinding operations. Extra care is demanded here. As a rule of thumb, the harder the steel, the softer the wheel and vice-versa.



Stamping tool for production of medals.

Under unfavourable grinding conditions the tool steel can be affected as follows:

- Surface hardness is reduced (temper burn) and this will adversely affect wear resistance
- Rehardening of the ground surface may take place and result in the formation of grinding cracks and problems with tool breakage and chipping
- Severe stresses are introduced into the tool and these can enhance the risk of failure

After a rough grinding operation it is important that a finish grinding is made so that the stress affected surface layer due to the rough grinding operation is removed. Grinding stresses can also be released by means of a stress tempering operation at about 25 °C below the previously used tempering temperature.

It should be noted that the risk of surface cracking is high when grinding tools that have been overheated, over soaked or under tempered during heat treatment. This is caused by the presence of the soft constituent retained austenite in the microstructure. The heat and pressure produced during grinding usually transform this into untempered martensite. The resultant very hard and brittle condition at the tool surface can lead to the formation of surface cracks.

Grinding marks on the working surfaces of the tool can cause problems in service.

- They are potential stress raisers and can lead to chipping or flaking or even cracking.
- They can cause galling, especially if they are transverse to the direction of the metal flow.



Tool for deep drawing

When the die surface is finish ground or reground, the feather edge which is created should be carefully removed by a light hand stoning operation. This will reduce the possibility of chipping or flaking of the cutting edge at the beginning of the production run. This is particularly important in tools being used at high hardnesses for cutting of thin materials.

The PM steel Vanadis 4 Extra SuperClean, Vanadis 8 SuperClean and ASSAB PM 23 SuperClean, with their extremely small carbides, possess considerably better grindability than one would expect from an equivalent conventionally produced highly alloyed material.

#### **HEAT TREATMENT**

The purpose of heat treating a tool is to obtain suitable properties such as wear resistance, toughness and strength. The principal problems that arise in association with heat treatment are:

- Distortion
- Dimensional changes
- Decarburisation
- Carburisation
- Grain boundary precipitation (proeutectoid carbide)

#### **DISTORTION**

Distortion of tools following heat treatment may result from:

- Machining stresses
- Thermal stresses
- Transformation stresses

In order to reduce machining stresses, the tool should always be stress relieved after rough machining. In this way the stresses introduced by the machining operation are reduced. Any distortion can then be adjusted during finish machining prior to heat treatment.

Thermal stresses are created when the tool is heated. They increase if heating takes place rapidly or unevenly. The fundamental rule for heating to hardening temperature is that it should take place slowly so that the temperature remains virtually equal through the piece. A number of preheating stages are normally used.

What has been said about heating also applies to quenching. Very powerful stresses arise during quenching. As a general rule, the slower that quenching can be done, the less distortion will occur due to thermal stresses.

#### **DIMENSIONAL CHANGES**

Transformation stresses arise when the microstructure of the steel is transformed. Dimensional changes due to transformations in the steel are difficult to influence except by changing to another steel grade.

Dimensional changes occur both in hardening and tempering. In estimating size changes, the effects of hardening and tempering should be added together.

#### **DECARBURISATION**

It is important that the tools are protected against oxidation and decarburisation. The best protection is provided by a vacuum furnace, where the surface of the steel remains unaffected. Decarburisation will result in loss of wear resistance.

#### **CARBURISATION**

Carburisation is a result of pick-up of carbon in the surface of the steel when the medium used to protect the tool during hardening contains free carbon. It results in a hard, brittle layer on the surface of the tool and increases the risk of chipping or cracking.

#### **GRAIN BOUNDARY PRECIPITATION**

Carbides can precipitate out during quenching if the quench is carried out too slowly. The carbide precipitates out mainly at the grain boundaries of the tool steel and results in loss of toughness and final hardness.

#### **ELECTRIC DISCHARGE MACHINING** (EDM)

When EDM'ing, one or two very important points should be noted in order to obtain satisfactory results. During the operation the surface layer of the heat treated steel is rehardened and consequently in a brittle state. This very often results in chipping, fatigue cracking and a shortened tool life. To avoid this problem the following precautions should be taken.

- Finish the EDM operation by "fine" sparking (i.e. low current, high frequency). Correct dimensioning of the "fine" sparking electrode is essential to ensure removal of the surface layer (see Photo 4) produced by the "rough" sparking operation.
- The surface layer produced by "fine" sparking operation should, if possible, be removed by polishing or stoning.
- If there is any doubt about the complete removal of the surface affected layer, the tool should be re-tempered at a temperature 15 - 25 °C below the last used tempering temperature.

#### **WIRE EDM**

This process makes it easy to cut complicated shapes from hardened steel blocks. However, hardened steel always contain stresses and when larger volumes of steel are removed in a single operation, this can sometimes lead to distortion or even cracking of the part.




Photo 4. Surface of ASSAB XW-42 after rough spark EDM. The white layer is brittle and contains cracks.

The problem of cracking during wire EDM is normally encountered in cross sections over 50 mm.

The risk of cracking can be reduced by:

- Lowering the overall stress level in the part by tempering at a high temperature. This assumes the use of a steel grade which exhibits a secondary peak in its tempering curve
- Correct hardening and double tempering is important. A third tempering is advisable for heavy cross sections
- A conventional machining of the work-piece before heat treatment to a shape near to the final form.
- Drilling several holes in the area to be removed and connect them by saw-cutting before hardening and tempering

The rehardened surface layer produced by wire EDM'ing is normally relatively thin and can be compared more to "fine-sparking" EDM. However, it is often thick enough to cause chipping or cracking problems, especially on more geometrically sensitive tooling with high hardness levels. It is, therefore, advisable to make at least one "fine" cut after rough cutting. One or more fine cuts are often necessary anyway to achieve the required dimensional tolerances.

#### SURFACE TREATMENT

#### **GAS NITRIDING**

Gas nitriding gives a hard surface layer with good resistance to abrasion. However, the hard nitrided case is brittle and can chip or spall if the tool is subjected to impact or rapid temperature changes. The risk increases with the thickness of the case. Prior to nitriding, the tool must be hardened and tempered. The tempering temperature should be about 25 °C higher than the nitriding temperature.

#### **NITROCARBURISING**

The nitrided case produced by the nitrocarburising process is normally thinner than the case produced by ion or normal gas nitriding. It is also considered to be tougher and to have lubricating properties.

It has been found that nitrocarburised punches give particularly good results in the cutting of thin, adhesive materials such as austenitic stainless steel. The nitrided case reduced adhesion between the punch and work material.

The following ASSAB cold work tool steel can be nitrided:

ASSAB XW-10, Caldie, ASSAB 88, Unimax, Calmax, ASSAB XW-42, ASSAB XW-5, Vanadis 4 Extra SuperClean, Vanadis 8 SuperClean and ASSAB PM 23 SuperClean.

The case hardness is  $900 - 1250 \text{ HV}_{10}$ , depending on the grade and nitriding process.

#### **SURFACE COATING**

Surface coating of tool steel may be used for many types of cold work tooling.

The hard material deposited on the tool surface is often titanium nitride, titanium carbide or titanium carbonitride. However, nowadays there are many other recently developed coatings to choose from. The very high hardness and low friction properties of the coating give a wear resistant surface that lowers the risk for galling. The coating method, tool geometry and tolerance requirements place certain demands on the tool material.

PVD (Physical Vapour Deposition) is a method of applying a wear resistant surface coating at temperatures around 500 °C. Even lower temperatures can be used for deposition today. A base material with sufficient hardness after high temperature tempering is necessary and the coating is put on as the last operation.

CVD (Chemical Vapour Deposition)
 is used for applying wear resistant surface coatings at temperatures of around 1000 °C.
 With CVD coating, it is necessary to carry out hardening and tempering (in a vacuum furnace) after the coating operation. With this procedure, there is a risk of dimensional changes taking

tight tolerance demands.

surface layer deposited.

place, making it less suitable for tools with very

The ASSAB cold work steel Vanadis 4 Extra SuperClean, Vanadis 8 SuperClean and ASSAB PM 23 SuperClean have been found to be particularly suitable for titanium carbide and titanium nitride coatings. The uniform carbide distribution in these steel facilitates bonding of the coating and reduces the spread of dimensional changes resulting from hardening. This, together with the materials' high

Vancron SuperClean is normally used in the uncoated condition to prevent galling. However, sometimes it is necessary to coat if the contact pressure in the application in question is particularly high. Excellent results can then be obtained.

strength, improves the bearing properties of the

The surface coating of tools should be discussed for specific applications, taking into account the type of coating, tolerance demands, etc., and it is recommended that you contact your ASSAB representative for further information.

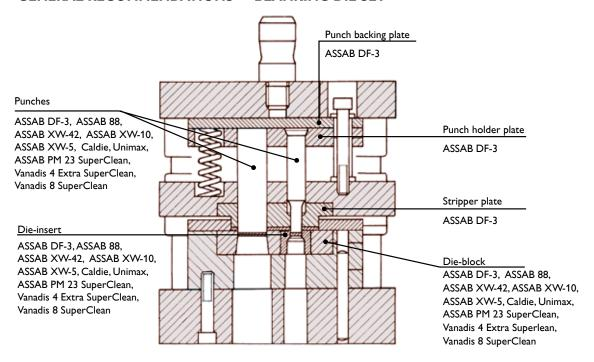
#### **PUNCH/DIE CLEARANCES**

The optimum punch/die clearance will naturally be decided at the tool design stage and will take into account the thickness and hardness of the work material. Tool users will be aware that insufficient or excessive clearance can be responsible for severe tool wear. Having established the optimum clearance, care must naturally be taken to ensure that the punch is properly located in relation to the die aperture to avoid uneven cutting pressures, leading to uneven wear and possibly premature tool failure.



PVD coated punch and die.

#### GENERAL RECOMMENDATIONS — BLANKING DIE SET



#### PRODUCT PROGRAMME

## AVAILABILITY OF ASSAB COLD WORK TOOL STEEL

From our long experience serving the cold working industry we have become familiar with sizes, grades and tolerances most frequently used.

The ready availability is determined by local stocks, reliable delivery service and comprehensive product and size ranges.

#### **LOCAL STOCKS**

The location of stock is important if good delivery service is to be maintained.

With our world wide marketing organisation we place great emphasis on matching our stock size programme and our stock levels to the local needs of each individual market.

#### **RELIABLE DELIVERY SERVICE**

Our widespread network of ASSAB warehouses and our complete range of products form the basis for our delivery service. Each of our stock location has a well established distribution system.

## TAKE THE SHORT CUT TO PRODUCTIVITY!

Purchasing steel in a prefinished form is a smart way of releasing tool making capacity for the more skilled machining operations. Our steel grades are obtainable in a number of forms and finishes. And many of them have been premachined to a greater or lesser degree. ASSAB tool steel are available as machined and fine machined bars.

It is always possible to find a suitable stock size for the work in hand and thus reduce the amount of unnecessary and expensive machining.

In all cases a plus machining allowance is made on all sizes to allow for final finishing to a standard dimension.

- No machining costs for removal of the decarburised surface layer are involved.
- The manufacturing time is shortened, which makes planning simpler and calculations more accurate.

#### **MACHINED STEEL PLATES**

Machining costs can be reduced at the design stage. One way of doing this is to construct a tool from machined steel plates, i.e. ground or fine milled to specific dimensions on all sides.

ASSAB Service Centres are equipped with a full line of processing machinery, including grinders, cut-off saws and other equipment.

#### **FINE MACHINED STEEL**

ASSAB's long experience with tooling materials has shown that the most important requirements stipulated by users of fine machined bars and plates (apart from carefully controlled analysis and proper microstructure) are:

- Flatness and thickness variation within specified
- Minimum risk of shape changes due to the release of residual stresses during further machining
- Technically acceptable surface finish

As a result of an extensive development and investment programme, ASSAB can now supply the entire range of fine machined bars and plates.

In addition to the advantages for machined material mentioned above, the use of fine machined material offers the following advantages:

- Machining down to final external dimensions is reduced to a minimum
- Given a suitable tool design, machining down to final external dimensions may be eliminated completely

The fine machined bar is delivered roller marked and wrapped in protective paper in convenient and easy to handle 1030 mm lengths.

Fine machined materials are available in all major grades.

#### WELDING ELECTRODES

Welding consumable are available for the ASSAB tool steel grades Calmax, Caldie and Unimax.

Calmax Weld and Caldie Weld basic coated electrodes are available in the dimensions 2.5 mm and 3.2 mm Ø.

Calmax Tig-Weld filler rod is available in 1.6 mm Ø.

Caldie Tig-Weld filler rod is available in the dimensions 1 mm and 1.6 mm Ø.

Unimax Tig-Weld filler rod is available in the dimension 1.6 mm Ø.

### **ASSAB TOOL STEEL GRADES FOR COLD WORK TOOLING**

ASSAB GRADE	CHARACTERISTIC / APPLICATION
ASSAB DF-3 (AISI O1, WNr. 1.2510)	ASSAB DF-3 is a general purpose tool steel suitable for a wide variety of cold work applications. Its main characteristics include good machinability and a good combination of high surface hardness and toughness after hardening and tempering. These characteristics combine to give a steel suitable for the manufacture of short run tooling, back-up and punch holder plates.
ASSAB XW-10 (AISI A2, WNR. 1.2363)	ASSAB XW-10 is a tool steel characterised by good machinability, high compressive strength, good hardenability, moderate toughness and medium wear resistance (mixed type of wear profile). These characteristics combine to give a steel suitable for the manufacture of medium run tooling.
ASSAB 88	ASSAB 88 is a tool steel characterised by very high compressive strength, good hardenability, good machinability and grindability, good WEDM'ability, good resistance to both adhesive and abrasive wear and high resistance to chipping.  ASSAB 88 has a very wide properties profile and can be used for many different cold work applications in medium production runs. It is particularly suited for blanking and forming of plates with high/ultra high strength.
ASSAB XW-5 (AISI D6, WNR. 1.2436)	ASSAB XW-5 is a tool steel characterised by high compressive strength, high surface hardness after hardening, good through hardening properties and very high wear resistance (abrasive type of wear profile). These characteristics combine to give a steel suitable for the manufacture of long run tooling for applications where the work material is particularly abrasive and the demands on toughness are low, e.g. blanking of transformer plate and pressing of ceramics.
ASSAB XW-42 (AISI D2, WNR. 1.2379)	ASSAB XW-42 is a tool steel characterised by high compressive strength, high surface hardness after hardening, good though-hardening properties and high wear resistance (abrasive type of wear profile). These characteristics combine to give a steel suitable for the manufacture of medium run tooling for applications where abrasive wear is dominant and the risk of chipping or cracking is not so high, e.g. for blanking and forming of thinner, harder work materials.
Calmax (WNR. 1.2358)	Calmax is a tool steel characterised by high compressive strength, high surface hardness after hardening, good through hardening properties, extremely good toughness, good wear resistance (adhesive profile), good flame and induction harden-ability and easy repair welding. These characteristics combine to give a steel suitable for the manufacture of short to medium run tooling for a very wide range of cold work applications where adhesive wear dominates and where the risk of chipping or cracking is very high, e.g. for heavy duty blanking and forming.
Unimax	Unimax is a tool steel characterised by very good chipping and cracking resistance (toughness and ductility are almost the same in all directions), good hardenability, good machinability and grindability, good WEDM'ability, good resistance to adhesive wear and adequate resistance to abrasive wear.  Unimax is a unique problem solver for tooling for medium production volumes in severe applications such as heavy duty blanking and cold forging where a very high chipping and cracking resistance are needed.
Caldie	Caldie is a tool steel characterised by extremely good combination of high compressive strength and chipping resistance, good hardenability, good machinability, good grindability, good WEDM'ability, good resistance to adhesive wear and rather good resistance to abrasive wear.  Caldie is a unique problem solver in severe cold work applications in medium production runs where a very good combination of high compressive strength and chipping resistance is needed. Cold forging of difficult work materials and geometries and blanking and forming of advanced high strength sheets are good examples. Caldie is also very suited as substrate material at all types of surface coatings.

ASSAB GRADE	CHARACTERISTIC / APPLICATION
Vanadix 4 Extra SuperClean	Vanadis 4 Extra SuperClean is a PM (Powder Metallurgical) tool steel which is characterised by high compressive strength, high surface hardness after hardening, very good through hardening properties, very high chipping resistance, very good wear resistance (adhesive wear profile) and very good stability in hardening. These characteristics combine to give a steel suitable for the manufacture of long run tooling for a very wide range of applications where adhesive wear is dominant and/or the risk of chipping or cracking is very high, e.g. for blanking and forming of thicker work material such as austenitic stainless steel, mild carbon steel, copper, advanced high strength steel and aluminium, etc. Vanadis 4 Extra SuperClean is a particularly good substrate for CVD coatings.
Vanadis 8 SuperClean	Vanadis 8 SuperClean is a PM (Powder Metallurgical) tool steel characterised by extremely high wear resistance (abrasive wear profile), high compressive strength, high surface hardness after hardening, very good through hardening properties, good toughness and very good stability in hardening. These characteristics combine to give a steel suitable for the manufacture of very long run tooling where abrasive wear is dominant, e.g. blanking and forming of abrasive material, blanking of electrical steel sheet, blanking of gaskets, paper and foil slitting, granulator knives, extruder screws, etc.
Vancron SuperClean	Vancron SuperClean is a PM (Powder Metallurgical) tool steel characterised by very high galling resistance, very high adhesive wear resistance, good chipping and cracking resistance, high compressive strength, good through hardening properties and good dimensional stability in hardening.  Vancron SuperClean's anti-galling profile means that it is an ideal steel for high
	volume production tooling where coatings would normally be needed to prevent galling. It is often not necessary to coat Vancron SuperClean tooling.
ASSAB PM 23 SuperClean (AISI M3:2, WNr. 1.3395)	ASSAB PM 23 SuperClean is a PM (Powder Metallurgical) high speed steel characterised by high compressive strength, high surface hardness after hardening, very good through hardening properties, good toughness, very good wear resistance (mixed/abrasive wear profile), very good stability in hardening and very good tempering resistance. These characteristics combine to give a steel suitable for the manufacture of long run tooling for a very wide range of applications where mixed or abrasive wear is dominant and where the risk of a plastic deformation of the working surfaces of the tool is high, e.g. blanking of cold rolled steel or hard materials. ASSAB PM 23 SuperClean is a particularly good substrate for PVD coatings.
ASSAB PM 30 SuperClean WNr. 1.3294	ASSAB PM 30 SuperClean is a cobalt-alloyed powder metallurgy high-speed steel. The cobalt addition has a positive influence on the hot strength/hardness and temper resistance. ASSAB PM 30 SuperClean is suitable for heavy forming operations where high wear resistance and excellent compressive strength is required, as well as for cold-work operations, where the cutting edge or forming surface exceeds 200°C (e.g., tooling running on high-speed presses).
ASSAB PM 60 SuperClean (WNr. 1.3292)	ASSAB PM 60 SuperClean is a high-alloyed powder metallurgy high-speed steel with 10.5% cobalt.  The cobalt addition has a positive influence on the high temperature properties (i.e., hot hardness and temper resistance), compressive strength and modulus of elasticity. ASSAB PM 60 SuperClean is particularly suitable for cold-work tooling where highest wear resistance and highest compressive strength are required at the same time. Typical applications of ASSAB PM 60 SuperClean include blanking thin, abrasive materials such as electrical sheets and gasket materials, and it is a good choice to replace carbide that tends to chip or crack.

#### **EXECUTIONS AND PRODUCTS**

ASSAB grade		Other types of products					
	Unmachined	Rough machined	Hollow bars	Fine machined	Precision machined	Plates	Weld electrodes
ASSAB DF-3	X	X		Х	Х	Х	
Calmax	Х	Х		Х			Х
Unimax	X	Χ					Х
Caldie	X	Χ		X			Х
ASSAB XW-10	Х	Х		Х		X	
ASSAB 88	Х	Х		Х		X	
ASSAB XW-42	Х	Х	Х	Х		X	
ASSAB XW-5	Х	Х		Х			
Vanadis 4 Extra*	Х	Х		Х	Х	X	
Vanadis 8*	Х	Х		Х		X	
Vancron*		Х					
ASSAB PM 23*	Х	Х		Х		Х	
ASSAB PM 30*	Х	Х					
ASSAB PM 60*	Х	Х					

Table 4.\* SuperClean PM tool steel

#### **CHEMICAL COMPOSITION**

	Analysis %								Supplied
ASSAB grade	С	Si	Mn	Cr	Мо	W	٧	Others	Hardness Brinell
ASSAB DF-3	0.95	0.3	1.1	0.5	_	0.5	0.1	_	190
Calmax	0.6	0.35	0.8	4.5	0.5	_	0.2	_	200
Unimax	0.5	0.2	0.5	5.0	2.3	_	0.5	_	185
Caldie	0.7	0.2	0.5	5.0	2.3	_	0.5	_	215 (MAX)
ASSAB XW-10	1.0	0.3	0.6	5.3	1.1	_	0.2	_	215
ASSAB 88	0.9	0.9	0.5	7.8	2.5	_	0.5	_	235
ASSAB XW-42	1.55	0.3	0.4	11.3	0.8	_	0.8	_	210
ASSAB XW-5	2.05	0.3	0.8	12.7	_	1.1	_	_	240
Vanadis 4 Extra*	1.4	0.4	0.4	4.7	3.5	_	3.7	_	230
VanadisS 8*	2.3	0.4	0.4	4.8	3.6	_	8.0	_	≤ 270
Vancron*	1.3	0.5	0.4	4.5	1.8	_	10	N 1.8	300
ASSAB PM 23*	1.28	_	_	4.2	5.0	6.4	3.1	_	260 (MAX)
ASSAB PM 30*	1.28	_	_	4.2	5.0	6.4	3.1	CO 8.5	300 (MAX)
ASSAB PM 60*	2.3	_	_	4.2	7.0	6.5	6.5	CO 10.5	340 (MAX)

Table 5.\* ASSAB SuperClean PM tool steel

## **ASSAB**SUPERIOR TOOLING SOLUTIONS

## A ONE-STOP SHOP



ASSAB is unmatched as a one-stop product and service provider that offers superior tooling solutions. In addition to the supply of tool steel and other special steel, our range of comprehensive value-added services, such as machining, heat treatment and coating services, span the entire supply chain to ensure convenience, accountability and optimal usage of steel for customers. We are committed to achieving solutions for our customers, with a constant eye on time-to-market and total tooling economy.







Choosing the right steel is of vital importance. ASSAB engineers and metallurgists are always ready to assist you in your choice of the optimum steel grade and the best treatment for each application. ASSAB not only supplies steel products with superior quality, we offer state-of-the-art machining, heat treatment and surface treatment services to enhance steel properties to meet your requirement in the shortest lead time. Using a holistic approach as a one-stop solution provider, we are more than just another tool steel supplier.

ASSAB and Uddeholm are present on every continent. This ensures you that high quality tool steel and local support are available wherever you are. Together we secure our position as the world's leading supplier of tooling materials.

For more information, please visit www.assab.com





